



# **Quartz Crystals**



The XT57C is a miniature SMD crystal with 7.0 x 5.0 ceramic package and a height of 1.1 mm max.  $9.8304\,\text{MHz}$  to  $100\,\text{MHz}$  frequency makes It widely applied in notebook computer, PCMCIA and communication equipment.

#### **FEATURES**

- Miniature size
- 1.1 mm height
- Wide frequency range
- · Seam sealing
- Emboss taping
- 100 % Lead (Pb)-free and RoHS compliant

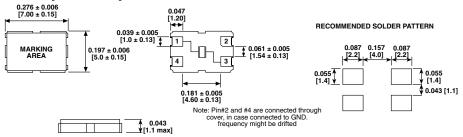


ROHS

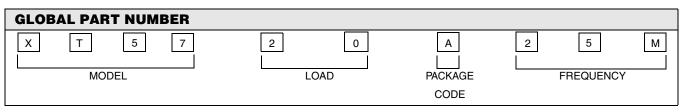
STANDARD ELECTRICAL SPECIFICATIONS							
PARAMETER	SYMBOL	CONDITION	UNIT	MIN	TYPICAL	MAX	
Frequency Range	Fo		MHz	9.8304		100.000	
Frequency Tolerance	ΔF/F <sub>O</sub>	at 25 °C	ppm	± 10	± 30	± 50	
Temperature Stability	TC	ref to 25 °C	ppm	± 10	± 30	± 50	
Operating Temperature Range	T <sub>OPR</sub>		°C	- 10		+ 60	
Storage Temperature Range	T <sub>STG</sub>		°C	- 40		+ 85	
Shunt Capacitance	Co		pF			7	
Load Capacitance	CL	Customer Specified	pF	10		Series	
Insulator Resistance	IR	100 V <sub>DC</sub>	MΩ	500			
Drive Level	DL		μW		100	300	
Aging	Fa	at 25 °C, per year	ppm	-5.0		+ 5.0	

EQUIVALENT SERIES RESISTANCE (ESR) AND MODE OF VIBRATION (MODE)						
FREQUENCY RANGE (MHz)	MAX ESR (Ω)	MODE				
9.8304 to 15.999	60	Fundamental				
16.000 to 39.999	40	Fundamental				
40.000 to 83.999	60	3 <sup>rd</sup> Overtone				
84 000 to 100 000	80	3rd Overtone				

#### **DIMENSIONS** in inches [millimeters]



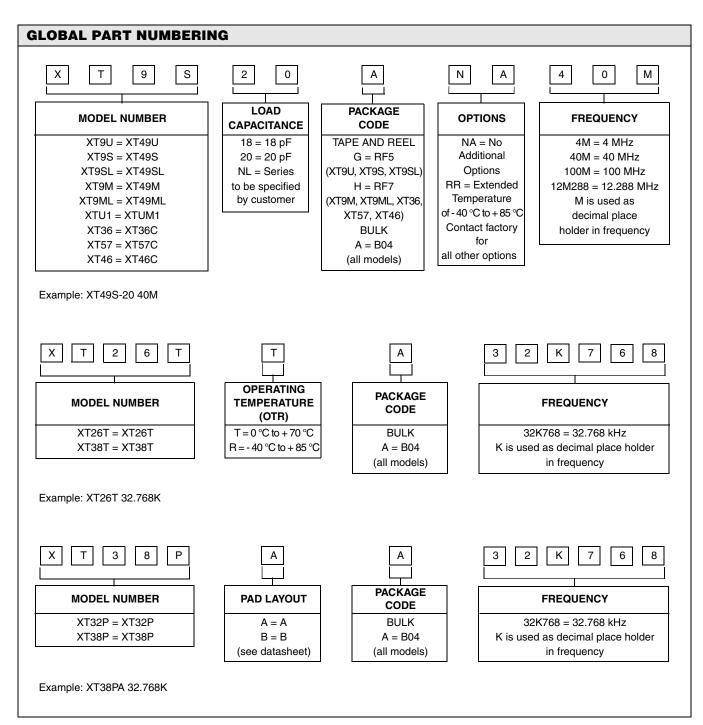
ORDERING INFORMATION							
XT57C MODEL	-20 LOAD Blank = Series 20 = 20 pF 32 = 32 pF 16 = 16 pF	<b>2 M</b> FREQUENCY/MHz	<b>e4</b> JEDEC LEAD (Pb)-FREE STANDARD				



## Vishay Dale

### **Quartz Crystals**





# **Legal Disclaimer Notice**



Vishay

### **Notice**

Specifications of the products displayed herein are subject to change without notice. Vishay Intertechnology, Inc., or anyone on its behalf, assumes no responsibility or liability for any errors or inaccuracies.

Information contained herein is intended to provide a product description only. No license, express or implied, by estoppel or otherwise, to any intellectual property rights is granted by this document. Except as provided in Vishay's terms and conditions of sale for such products, Vishay assumes no liability whatsoever, and disclaims any express or implied warranty, relating to sale and/or use of Vishay products including liability or warranties relating to fitness for a particular purpose, merchantability, or infringement of any patent, copyright, or other intellectual property right.

The products shown herein are not designed for use in medical, life-saving, or life-sustaining applications. Customers using or selling these products for use in such applications do so at their own risk and agree to fully indemnify Vishay for any damages resulting from such improper use or sale.

www.vishay.com Revision: 08-Apr-05